


General Authority for Statistics Kingdom of Saudi Arabia



Hajj Statistics

2019 - 1440







Contents

	topic	Page
1	Introduction	1
2	Historical Development of Hajj Statistics Process	2
3	Data Sources	2
4	Objectives	3
5	Terminologies and Concepts Related to Hajj Statistics	4
6	Spatial and Temporal Coverage	6
7	Used Statistical Classifications	6
8	Data Collection Tools	6
9	Data Collection Method	7
10	Preparing and Reviewing Results	8
11	Data Dissemination	8
12	Applied Quality Procedures	9
13	Users and Benefits	9
14	Abstract	10
	Totals	
15	Total number of pilgrims 1440 H	12
16	Total number of pilgrims in ten years	13
17	A chart demonstrating the total number of pilgrims in ten years	14
18	Total number of pilgrims coming from inside and outside Saudi Arabia in ten years	15
19	Comparison between the numbers of non-Saudi pilgrims who come from inside and outside Saudi Arabia to Makkah in 1439and 1440H by groups of countries	16
	Pilgrims coming from inside Saudi Arabia	
20	Pilgrims coming from inside by gender and way of arrival	18
21	Arrival of pilgrims coming from inside Saudi Arabia (Saudis and non-Saudis) by way of arrival	19
22	Saudi pilgrims' arrival by way of arrival	20
23	A chart demonstrating arrival of pilgrims coming from inside Saudi Arabia by way of arrival	21
24	A chart demonstrating domestic pilgrims' arrival by date of arrival	22
25	Non-Saudi pilgrims who come from inside Saudi Arabia by nationality and gender 1440 H	23
26	A chart demonstrating the distribution of non-Saudi pilgrims who come from inside Saudi Arabia by their nationalities	24
27	Non-Saudi pilgrims who come from inside Saudi Arabia by way of arrival classified according to their nationalities	25
28	Non-Saudi pilgrims who come from inside Saudi Arabia by date of arrival and nationality	26
29	A comparison between the numbers of non-Saudi pilgrims who come from inside Saudi Arabia by their nationalities in 1439 H and 1440 H	27
30	A chart demonstrating a comparison between the numbers of non-Saudi pilgrims who come from inside Saudi Arabia by their nationalities in 1439 H and 1440 H	28
	Vehicles	
31	Comparing the number of vehicles carrying pilgrims who come from inside Saudi Arabia to Makkah by type of vehicle	30
32	Number of vehicles carrying pilgrims who come from inside Saudi Arabia to Makkah by type of vehicle and date of arrival	31
33	Number of vehicles carrying pilgrims who come from inside Saudi Arabia to Makkah by type of vehicle and way of arrival	32
34	A Chart showing the vehicles carrying pilgrims who come from inside Saudi Arabia to Makkah by way of arrival	33
35	A chart showing the number of vehicles carrying pilgrims who come from inside Saudi Arabia to Makkah by type of vehicle and date of arrival	34
	Pilgrims coming from outside Saudi Arabia	
36	Pilgrims coming from outside Saudi Arabia by gender and transportation mean 1440 H	36
37	A chart showing 1440 H pilgrims who come from outside Saudi Arabia by gender and way of arrival	37
38	Pilgrims who come from outside Saudi Arabia by gender and date of arrival 1440 H	38
39	A chart showing the arrival of pilgrims who come from outside Saudi Arabia in 1440 H. by date of arrival	39
40	Pilgrims who come from outside Saudi Arabia by gender, date and transportation mean 1440 H	40
41	A comparison between the numbers of pilgrims who come from outside Saudi Arabia in the years 1439 H and 1440 H by transportation mean	41
42	A chart showing the number of pilgrims who come from outside Saudi Arabia by transportation mean for the years 1439 H & 1440 H	42
43	Comparison between the numbers of pilgrims who come from outside Saudi Arabia in 1439H and 1440 H by groups of countries	43
	Labor Force Who Serve Pilgrims	
44	Number of labor force serving pilgrims by gender and sector, 1440H	45
45	A chart demonstrating the number of labor forces who serve pilgrims by gender and sector, 1440 H	46

Introduction

General Authority for Statistics (GASTAT) relies on the method of comprehensive enumeration when carrying out Hajj statistics program of pilgrims coming from inside Saudi Arabia for all individuals coming to Makkah to perform Hajj. This is done through Hajj statistics centers stationed at all entrances of Makkah, and support centers, including Jeddah, Taif, and Madinah. The enumeration process of pilgrims begins on the 1st day of the month of Dhu Al-Hijjah (1/12) and ends at 6:00 o'clock in the evening of the 9th day of the same month. This year, GASTAT coordinated efforts with the Haramain High Speed Railway to provide its transportation services to pilgrims coming to Makkah.

Hajj statistics program aims at providing comprehensive and accurate information and data on the number of pilgrims by means of transportation and date of arrival to be utilized in preparing plans and programs to provide pilgrims with excellent services and an outstanding experience. The unit used in this process is the Muhrem (a pilgrim who is in ritual devotion). The enumeration process covers all Saudi and non-Saudi individuals (males and females) coming from inside Saudi Arabia to Makkah for the purpose of Hajj. Concerned researchers complete the data of each vehicle carrying pilgrims coming from inside Saudi Arabia. The data include the type of vehicle, and number of total pilgrims distributed by gender and nationality. GASTAT improves a mechanism of data collection on a regular and periodic basis using the latest technologies and software in witch data can be automatically collected through specific tablets. Such technologies and software would help in rapidly accessing the total results of the number of pilgrims classified by their nationalities, arrival centers, and date of arrival. On the other hand, GASTAT estimates the numbers of pilgrims who are from Makkah according to field surveys conducted periodically on a sample of households live in this Region. The surveys are used to obtain the percentage of such pilgrims to be added to the number of pilgrims who arrive from other Saudi Arabia's regions to represent the total number of pilgrims coming from inside Saudi Arabia. Regarding pilgrims who coming from outside Saudi Arabia, they are annually registered by the General Directorate of Passports to provide the Authority with their number distributed by gender, nationality, way, and date of arrival. GASTAT is keen to provide officials, planners, researchers, and scholars with a clear image about the number of pilgrims classified by gender, nationality, means of transportation and date of arrival. Such comprehensive data can be utilized in offering integrated services to the pilgrims in a scientific, comprehensive, and accurate manner.

GASTAT is pleased to thank all those who contributed to this work including all entities concerned with Hajj, where their cooperation has greatly impact the release of this bulletin. For comments or suggestions, kindly send them via e-mail info@stats.gov.sa as they may improve the content of the bulletin and further develop future bulletins.



Historical development of Hajj statistics

Since 1390H, GASAT has implemented the process of Hajj statistics to meet the needs of beneficiaries and other entities concerned with Hajj works.

During this long period 50 years, the Authority has made considerable efforts to develop the approach of work used in collecting data in order to reach the highest levels of accuracy and comprehensiveness. The use of modern technologies in the process of Hajj statistics has played an essential role in extracting the desired results quickly, and easing the burden of preparing daily reports sent from the centers of Hajj statistics to the headquarters.

The Authority keeps improving its methodologies and software used to collect, process, analyze, and publish data in order to ensure the reliability and timeliness of published data. It also uses recent technologies that solve the problems of timing and distance which are two obstacles that slow down the speed of processing data, which would consequently hinder the process of extracting and publishing the data of Hajj statistics. Therefore, the Authority has applied a recent methodology to collect field data. This methodology uses the most recent technologies and software that help to collect data by using tablets, so that the daily and total results of pilgrims numbers, classified by their nationalities, arrival centers, and date of arrival, can be obtained in a shorter time .

GASTAT has developed an interactive map as a complement to its developmental works done in Hajj statistics domain. Through this map, statistical data of Hajj are published and updated each (6) hours during enumeration days. The map is linked to different statistical data sets (spatial and temporal dimension) collected in the field from (1 - 9) Dhu al-Hijjah. This is critical to acquire a clearer and more comprehensive understanding of the collected statistical data and to provide a set of statistical and geomagnetic analysis to support decision makers .

Bulletin of Hajj statistics for this year will include tables of the number of labor force serving pilgrims by gender and name of sector. It includes supervision and follow-up processes in addition to a number of public services, such as: security ,energy, education, and the affairs of the two holy mosques. Other services are in the domain of health, transportation, and communications.

The bulletin also has two comparison tables by groups of countries.; the first one is about the number of pilgrims coming from outside Saudi Arabia, whereas the second one represents the non-Saudi pilgrims coming from outside and inside Saudi Arabia to Makkak between the years of 1440H and 1439H.

1. Data sources of Hajj statistics bulletin:

The Hajj Statistics Bulletin depends on four main sources for its data that help it provide a complete image. They cover statistics from field operations conducted by GASTAT, and data from the adminis-

trative records of government entities concerned with Hajj statistics and resulting from the electronic registration and documentation processes adopted at these entities. The table below explains these sources in detail.

Statistics	Method of data collection	Source (entity)	
Statistics for domestic	Through the outcomes of field operations to identify pilgrims during the Hajj season	GASTAT	
pilgrims	From pilgrims arriving to Makkah every day	Haramain High Speed Railway	
Statistics for foreign pilgrims	From administrative records	General Directorate of Passports	
Statistics for pilgrims to Makkah	From the results of surveys estimating pilgrims in Makkah	GASTAT	
Statistics for the workforce serving pilgrims	From administrative records	Entities participating in the Hajj season	

2. Objectives:

- To provide accurate statistics about the number of pilgrims from inside Saudi Arabia to be added to the number of pilgrims from outside Saudi Arabia in order to obtain the total number of pilgrims.
- To provide statistics that can support programs implementing future plans that guarantee the provision of all necessary services for pilgrims, from social to health, security, food, and transportation services, all by using a time series of accurate data about the numbers of pilgrims.
- To estimate the workforce needed to serve pilgrims and keep them secure and comfortable during the Hajj season.
- The use of pilgrims' data and numbers by any authority concerned with examining key facilities and arrangements in Makkah and the Holy Sites, and the consideration of this data when setting any plans.
- To provide researchers and other interested beneficiaries with accurate data and information about Hajj statistics.
- To use the data concerning pilgrims' numbers in the evaluation of activities and events organized by entities concerned with serving pilgrims.

• To identify the arrival roads used by pilgrims from inside and outside Saudi Arabia.

3. Terminologies and concepts related to Hajj statistics

3.1. Enumeration Unit:

The counting unit used in this process is the Muhrem. This means that the counting process for domestic pilgrims is limited to Muhrem individuals who have been counted at Hajj statistics centers at the entry points to Makkah.

3.2. Enumeration Range and Coverage:

The counting process includes all Saudi, non-Saudi, male, and female individuals who arrive to Makkah from other Saudi cities for the purpose of Hajj. The counting process does not include pilgrims who arrive from other countries as they are already counted by the General Directorate of Passports.

3.3. Enumeration Method:

A comprehensive counting method is used in this process for all categories of pilgrims, domestic and foreign. GASTAT conducts the effective count for domestic pilgrims based on nationality through its centers spread out at all entry points to Makkah.

GASTAT uses several methods to support the main centers in the counting of pilgrims at entry points to Makkah. For example, by having supporting centers available in Medina, Jeddah, and Taif. Each year, GASTAT faces many challenges in the process of counting pilgrims due to the continuous changes in size, flow, and times of arrival. Therefore, GASTAT relies on short-term plans and the accumulated expertise of its personnel to overcome these challenges.

3.4. Process Cycle:

Given the importance of Hajj statistics in planning and service provision for pilgrims, GASTAT implements the Hajj statistics process on an annual basis. It publishes an annual bulletin containing all the data concerning the numbers of pilgrims classified by gender, nationality and date of arrival

3.5.Enumeration Data:

It includes the collected data detailed according to nationality, gender, collection time and date, and the types of vehicles carrying pilgrims.

3.6. Hajj Statistics Centers:

They are centers established by GASTAT to implement the Hajj statistics process. They are divided based on the nature of their work into main centers and supporting centers. With the exception of the Main Center located at the center of Makkah, all centers are located at Makkah entry points and surround the city from all directions. Supporting centers aim at supporting some of the centers that face high traffic due to the high number of pilgrims' vehicles passing through them. The following is a clarification of the main and supporting Hajj statistics centers:

First: Main Centers:

In addition to the Main Center located in the center of Makkah City, there are six other main centers surrounding the city at its entry points that conduct the counting process for pilgrims. These are:

1. Makkah/Jeddah Highway Center

Located on the Makkah/Jeddah highway, it is considered the largest and most important center as it stands at the main crossing for pilgrims coming from Jeddah city.

2. Old Makkah/Jeddah Center

Located on the old Makkah/Jeddah road, it stands at a second crossing for pilgrims arriving from Jeddah city.

3. Altan'eim Center

Located on the road between Medina and Makkah, it counts pilgrims coming from Medina and its surrounding villages as well as pilgrims who visited Medina before performing their Haj pilgrimage.

4. Alshraie' Center

Located on the road connecting Makkah and Taif through Al Sail, it counts pilgrims coming from the Riyadh/Makkah road.

5. Alkar Center

Located on the road connecting Makkah and Taif through Al Hada, it counts pilgrims coming from Taif and its surrounding villages, or from the 'Asir region or Al Bahah.

6. South Center

Located on the Al Laith/Jazan road near Alsa'diah village, it counts pilgrims coming from jazan region and the coastal regions

7. Haramain High Speed Railway

It transports pilgrims from Medina and makes three stops: Jeddah, King Abdulaziz International Airport, and the King Abdullah Economic City in Rabigh.

Second - Supporting Centers

Several supporting counting centers are spread out across Jeddah, Medina, and Taif. These are:

1. Jeddah supporting centers

They support and assist the Main Center on the Makkah/Jeddah highway especially during peak periods on the 7th,8th and 9th of Dhu Al-Hijjah. These centers are distributed at the King Abdulaziz International Airport, mass transit stations, Makkah entry points, and other locations in Jeddah.

2. Abiar 'Ali

It supports and assists the Altan'eim main center and is located in Abiar 'Ali. It is the Ihram location for people coming from Medina. It is the second most important center after the Jeddah supporting

center. It can cover the counting of all pilgrims arriving from Medina . Its personnel have been divided into two groups, one in Abiar 'Ali region and the other on the same highway connecting Medina city and Makkah near the passport center.

3. Al Sail Center

It supports and assists the Alshraie' Center. It is located in the village of Al Sail Al Kabir, and is the Ihram location for pilgrims coming to Makkah from the east from Al Hawiyah through Al Sail.

4. Al Hawiyah Center

It supports and assists the Alkar Center. It is located in Al Hada and is the Ihram for pilgrims coming to Makkah from Taif and its surrounding regions.

5. Alhoseniah Center

It supports and assists the Alkar Center. It is located on the road between Makkah, the ring road, and the Alhoseniah neighborhood.

4. Coverage:

4.1.Spatial Coverage:

Used in the counting of domestic pilgrims, it uses a comprehensive counting method for all pilgrims from inside the Kingdom. GASTAT, through its centers inside Makkah, counts the actual number of domestic pilgrims according to nationality. As for foreign pilgrims, the General Directorate of Passports counts them through its employees located at Saudi Arabia's land, sea, and air ports.

4.2.Time Coverage:

It covers Hajj statistics for all pilgrims who visit the Holy Sites during the Hajj season.

Sampling units of Hajj statistics :

The used enumeration unit of this process is the Muhrem. The process of enumerating pilgrims from inside Saudi Arabia is restricted to Muhrem individuals who have been enumerated in Hajj statistics centers at Makkah city entrances.

5. Used statistical classifications:

The bulletin's data is based on the National Code of Countries and Nationalities.

6. Data Collection Tools:

• The enumeration questionnaire of pilgrims from inside Saudi Arabia: The questionnaire was prepared and designed by specialists in the department of census in the General Authority for Statistics. The questions were prepared in a specific scientific way.

The questionnaire includes the following questions :								
Type of vehicle To register the type of vehicle carrying the pilgrim / pilgrims when crossing the centers of Hajj statistics	Number of pilgrims To register the number of pilgrims in each vehicle with gender identification (male / female).	Nationality To register the nationality of pilgrims in each vehicle	Time of questionnaire completion To register the time when the Muhrem entered Makkah	The location where the qusetionnaire was Completed To register the center from which the Muhrem entered Makkah				
The complete questionnaire can be viewed and downloaded from GASTAT's official website https://www.stats.gov.sa/sites/default/files/stmr_lhj.pdf								

After the approval of the enumeration questionnaire, it was converted into an electronic form that can be handled through the developed system of data collection using the tablet devices. This system has the advantage of completing data in high quality using the rules of data auditing and navigation (to detect input errors and illogic inputs automatically as soon as data is completed).

7. Data Collection Method:

7.1.Data collection for domestic pilgrims:

- The candidate workers who are nominated to work in the Hajj statistics process were selected according to a number of practical and objective criteria related to the nature of work
- All candidates (GASTAT staff and collaborators from some government entities) have been trained and prepared through special training programs conducted in different Hajj statistics' centers
- All field researchers used tablet devices to complete the enumeration questionnaire of pilgrims.
- Field researchers used the "synchronization" feature available on tablets to upload and transfer the competed data directly to the database associated with it at the headquarters of GASTAT, where it is
- The (Auditing rules) are applied electronically to ensure the consistency, accuracy and logic of the data on the questionnaire of pilgrims enumeration. These are (electronic rules that detect conflicting answers), which were built by linking the logical relationship between the answers of the questionnaire and its variables to help the field researcher to detect any error directly when completing data . These bases will not allow the passing of errors if the answer conflicts with another information or answer in the questionnaire
- The data collected was verified by reviewing the data through the office audit units in each of the centers of Hajj statistics. This unit also monitors and controls the performance of all field researchers and thier productivity in synchronization with the time of the data collection process from the first day to the last day

7.2. Estimation of the pilgrims of Makkah:

GASTAT estimates the numbers of pilgrims in Mekkah by conducting regular in-kind household surveys. In 1440 Hijri, the Authority estimated the number of pilgrims to Makkah as 15.9% of residents living in Makkah who performed the pilgrimage in 1439 Hijri, including temporary residents during the Hajj season.

7.3. Obtaining data of pilgrims coming from outside Saudi Arabia:

The General Directorate of Passports, through its staff deployed at the land, sea and air entry ports counts pilgrims entering Saudi Arabia for Hajj purposes and enters their data into computers. This process has great benefit in case of following up the deportation of pilgrims or the closure of entry ports on Dhul-Hijjah 8th. The Directorate provides GASTAT with two tables; one includes the number of pilgrims who come from outside Saudi Arabia classified according to their gender and the way of entry, while the other includes thier number classified according to their gender and date of entry.

7.4. Obtaining data of the labour force serving pilgrims:

GASTAT addresses all participating entities serving pilgrims with attached form prepared for the enumeration of Hajj services. The form includes a brief about the entity, the name of the service provided and its description, the number of participating labour force, the service period and several other data pertaining to the entity providing the service. After that, GASTAT enters, reviews and classifise all data of the incoming forms from entities providing services.

8. Preparing and Reviewing Results:

After the collected data for pilgrims' enumeration, the estimated data for Makkah pilgrims, and the data from administrative records at the fourth stage are all reviewed and checked for accuracy, GASTAT calculates and extracts the results and uploads its outputs to its database where they are stored. Final reviews are then conducted by census experts using modern technologies and programs designed for data reviews and audits.

9. Data Dissemination:

First: The preparation of the results designed for publication:

In this stage, GASTAT downloaded the data results from the Hajj statistics database then coordinated, organized and reviewed the data of the administrative records included in the bulletin of the Hajj statistics. After that, the publication tables, charts and indicators were prepared and processed, and the metadata and methodology were added. Then, it was prepared in two languages, Arabic and English.

Second: Preparation of Media materials and the announcement of bulletin release date:

After GASTAT published the release date of the bulletin on its official website in the beginning of the Gregorian calendar, it prepared special media materials to announce its release through all media in addition to its various platforms in the social media sites. The announcement is made in the day of publishing (Dhul-Hijjah 10th). The publishing starts on the official website in different templates as

open data in Excel format to ensure that it spreads and reaches all customers and those interested in the statistics of Hajj, and include it in the statistical library on the site.

Third: Communicating with clients and providing them the Bulletin:

GASTAT believes in the importance of communicating with the clients, therefore, once the bulletin of Hajj statistics is released, it immediately communicates with the clients and provide them with the bulletin. It also receives questions and queries from clients about the bulletin and its results through various communication channels where clients can request data. Requests and enquiries are received through:

- GASTAT official website www.stats.gov.sa
- GASTAT official e-mail info@stats.gov.sa
- Client support's email cs@stats.gov.sa
- Official visits toGASTAT head office in Riyadh or to one of its branches in Saudi Arabia
- Official letters
- Statistical phone (920020081)

10. Applied quality procedures:

Hajj statistics are subject to many technical quality procedures to ensure the quality of the data resulting from this enumeration . These include

- 1. Use of previous enumeration assessments to monitor strengths and weaknesses in the enumeration implementation and improve statistical data collection procedures.
- 2. Training and testing of researchers to ensure that the researcher can obtain data in an appropriate manner consistent with the objectives of the enumeration.
- 3. Testing the electronic means used in data collection to ensure the safety and protection of data at all the stages of the enumeration implementation.
- 4. Reduce the burden of the respondent by using appropriate statistical methods.
- 5. The obligation in publishing the results according to the predetermined publication dates.

11. Beneficiaries of the Bulletin:

The Hajj Statistics Bulletin will benefit all governmental and private sectors related to Hajj services in Saudi Arabia. The Ministry of Hajj and Umrah and the Ministry of Interior are among the most important beneficiaries of the results of the bulletin, in addition to researchers and planners interested in Hajj statistics. The statistics and indicators of Hajj statistics are among the most important statistical products that contribute to supporting decision-making regarding the service of pilgrims.

More details on the Hajj statistics methodology can be found on the GASTAT website: https://www.stats.gov.sa/ar/28

God is the Arbiter of Success

خلاصة عامة بإحصاءات الحج لعام ٤٤٠ هـ Abstract of Hajj Statistics 1440 H

Total pilgrims	2,489,406	إجمالي الحجاج
Domestic pilgrims		حجـاج الداخـل
Pilgrims by nationality	عـدد الحجاج Number of pilgrims	الحجاج حسب جنسياتهم
Saudis	211,003	السعوديون
Non-Saudis	423,376	غير السعوديين
Total	634,379	الجملة
Foreign pilgrims		حجـاج الخارج

الجـملة	إناث	ذکـور
Total	Females	Males
1,855,027	876,040	978,987

Vehicles carrying the domestic pilgrims to Makkah

السيارات الناقلة لحجاج الداخل إلى مكة المكرمة

عـدد السيارات

Number of vehicles

32,978

Hajj Statistics

Totals

الهيئة العامة للإحصاء General Authority for Statistics

إجمالي الحجاج لعام ٤٤٠ اهـ Total number of pilgrims 1440 H

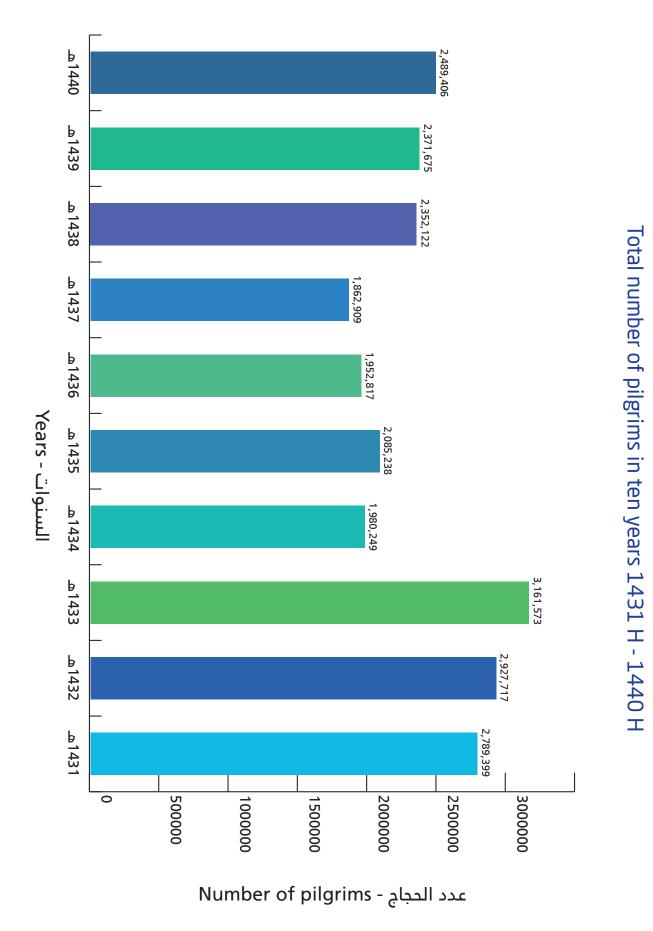
Pilgrims		النسبة إلى الإجمالي		عـدد الحجاج Number of pilgrims		اد	الحجاج		
			Rätio to total	الجـملة Total	إناث Females	ذکـور Males			
		Arrivals to Makkah	%6	150,170	69,422	80,748	قادمون إلى مكة المكرمة		
	Saudis	★ From Makkah	%2.4	60,833	15,005	45,828	★ من مدينة مكة المكرمة	سعوديون	
rims		Total	%8.5	211,003	84,427	126,576	المجموع		2
Domestic Pilgrims	Non-Saudis	Arrivals to Makkah	%4	98,814	31,327	67,487	قادمون إلى مكة المكرمة		حجاج الداخل
Dorr		★ From Makkah	%13.1	324,562	112,378	212,184	★ من مدينة مكة المكرمة	غير سموديين	
	No	Total	%17	423,376	143,705	279,671	المجموع		
Тс	Total domestic pilgrims		%25.5	634,379	228,132	406,247	ملة حجاج الداخل		جملا
Foreign pilgrims		%74.5	1,855,027	876,040	978,987	حجاج الخارج		ے	
Total pilgrims		%100	2,489,406	1,104,172	1,385,234	جمالي الحجاج		إجه	

إجمالي الحجاج خلال عشر سنوات من عام ١٤٣١هـ إلى عام ٤٤٠هـ Total number of pilgrims in Ten years 1431 H - 1440 H

عدد الحجاج Number of pilgrims	السنوات Years
2,789,399	1431
2,927,717	1432
3,161,573	1433
1,980,249	1434
2,085,238	1435
1,952,817	1436
1,862,909	1437
2,352,122	1438
2,371,675	1439
2,489,406	1440

Totals

إجمالي الحجاج خلال عشر سنوات من عام ٣١٤١هـ إلى عام ٤٤٠١هـ



عدد الحجاج (من الداخل والخارج) خلال الأعوام من عام ٤٣١هـ إلى عام ٤٤٠هـ

Total number of pilgrims coming (from inside and outside Saudi Arabia) in ten years 1431 H - 1440 H

الحجاج من الخارج Foreign pilgrims	الحجاج من الداخل Domestic pilgrims	جملة الحجاج Total pilgrims	السنوات Years
1,799,601	989,798	2,789,399	1431
1,828,195	1,099,522	2,927,717	1432
1,752,932	1,408,641	3,161,573	1433
1,379,531	600,718	1,980,249	1434
1,389,053	696,185	2,085,238	1435
1,384,941	567,876	1,952,817	1436
1,325,372	537,537	1,862,909	1437
1,752,014	600,108	2,352,122	1438
1,758,722	612,953	2,371,675	1439
1,855,027	634,379	2,489,406	1440

16

مقارنة أعداد الحجاج غير السعوديين (من الداخل والخارج) القادمين إلى مدينة مَكة المكرمة بين عامى ٢٤٤ هـ و ٢٩٤ هـ حسب مجموعات الدول

Comparison between the numbers of non-Saudi pilgrims who come (from inside and outside Saudi Arabia) to Makkah in 1439 H and 1440 H by groups of countries

Countries Groups	الـفــرق Difference		; في عام Number of	عدد الحجاج pilgrims in	مجموعات الدول	
	النسبة Ratio	مقداره Amount	1439	1440		
GCC countries	-%5.8	-2,089	35,794	33,705	دول مجلس التعاون	
Arab Countries Excluding GCC Countries	%2.2	10,320	465,510	475,831	الدول العربية عدا دول مجلس التعاون	
Asian Countries Excluding Arab Countries	%6.9	74,392	1,083,528	1,157,919	الدول الآسيوية عدا الدول العربية	
African Countries Excluding Arab Countries	%13.6	22,805	167,959	190,764	الدول الإفريقية عدا الدول العربية	
European countries	-%24.0	-21,436	89,368	67,932	الدول الأوروبية	
North and South America countries and Australia	%8.5	2,171	25,519	27,690	دول أمريكا الشمالية والجنوبية وأستراليا	
Total	%4.6	86,163	1,867,678	1,953,841	الجــملـة	

Reference: Passport General department- statistics division

- المصدر: المديرية العامة للجوازات- قسم الإحصاء



Hajj Statistics

Domestic pilgrims

الهيئة العامة للإحصاء General Authority for Statistics

الحجاج من داخل المملكة لعام ٤٤٠هـ موزعين حسب الجنس وطريق القدوم

Pilgrims coming from inside in 1440 H by gender and way of arrival

Roads	جـمـلة الحجـاج Total			غیر سعودبین Non-Saud i s		سعوديون Saudis		ähl	
	جمـلة Total	إناث Fema l es	خکور Ma l es	إناث Fema l es	ذکور Males	إناث Females	خکور Males	الـطرق	
Jeddah- Makkah road \ High way	86,510	37,591	48,919	13,704	22,551	23,887	26,368	طريق جده /مكة السريع	
Jeddah- Makkah road \ O l d	7,723	2,107	5,616	1,058	2,983	1,049	2,633	طريق جده /مكة القديم	
Taif- Makkah road	10,172	4,202	5,970	501	1,303	3,701	4,667	طريق الطائف / مكة	
Madinah- Makkah road	48,006	20,512	27,494	5,507	11,356	15,005	16,138	طريق المدينة / مكة	
South - Makkah road	21,335	8,687	12,648	1,125	3,550	7,562	9,098	طريق الجنوب / مكة	
Sharae'a- Makkah road	68,851	25,238	43,613	8,763	23,926	16,475	19,687	طريق الشرائع / مكة	
Al Haramain Train Station	6,387	2,412	3,975	669	1,818	1,743	2,157	قطار الحرمين	
Total	248,984	100,749	148,235	31,327	67,487	69,422	80,748	الجملة	
From Makkah	385,395	127,383	258,012	112,378	212,184	15,005	45,828	من مكة المكرمة	
Total	634,379	228,132	406,247	143,705	279,671	84,427	126,576	الإجمـالي	

توافد الحجاج من الداخل (سعوديون وغير سعوديين) إلى مكة المكرمة من ١٢/١١/١٤٤هـ - ٢٢/١٢/٤٤هـ حسب طريق القدوم

Arrival of pilgrims coming from inside Saudi Arabia (Saudis and non-Saudis) to Makkah al-Mukarramah from 1/12/1440 H – 9/12/1440 H by way of arrival

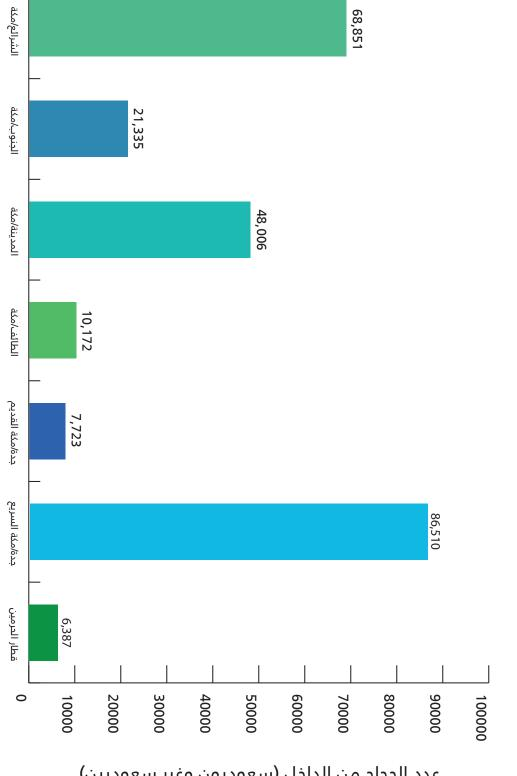
الجملة Total		قطار الحرمين	ا لشرائع / مكة	ا لجنوب / مكة	ا لمدينة / مكة	الطائف / مكة	ۃ / مکۃ Jeddah-		التاريخ
النسبة Rat i o	العدد Number	Al Haramain Train	Sharae'a- Makkah	South- Makkah	Madinah- Makkah	Taif- Makkah	القديم Old	السريع High way	Date
%0.6	1,489	363	316	151	60	41	1	557	12 /1
%1.3	3,146	389	597	577	324	62	31	1,166	12 /2
%1.3	3,153	438	692	515	451	77	70	910	12 /3
%2.3	5,811	863	1,517	257	923	187	274	1,790	12 /4
%2.5	6,174	0	2,285	454	1,232	310	132	1,761	12 /5
%9.5	23,715	1640	8,278	2,420	6,427	516	330	4,104	12 /6
%54.2	135,037	1192	43,662	14,558	27,224	5,505	2,082	40,814	12 /7
%27.5	68,370	1399	11,265	2,116	11,225	2,911	4,630	34,824	12 /8
%0.8	2,089	103	239	287	140	563	173	584	12 /9
%100	248,984	6,387	68,851	21,335	48,006	10,172	7,723	86,510	الجملة Total
	%100	%2.6	%27.6	%8.6	%19.3	%4.1	%3.1	%34.7	النسبة Ratio

توافد الحجاج السعوديين من الداخل إلى مكة المكرمة من ١٢/١/١٤٤١هـ - ٤٤٠/١٢/٩هـ حسب طريق القدوم

Saudi pilgrims arrival to Makkah al-Mukarramah from 1/12/1440 H - 9/12/1440 H by way of arrival

الجملة Tota l		الشرائع / مكة قطار الحرمين 				الطائف / مكة	ة / مكة Jeddah-		التاريخ
النسبة Rat i o	العدد Number	Al Haramain Tra i n	Sharae'a- Makkah	South- Makkah	Madinah- Makkah	Taif- Makkah	القديم Old	السريع High way	Date
%0.3	504	203	119	64	16	11	0	91	12 /1
%0.9	1,283	259	402	181	261	37	2	141	12 /2
%1.0	1,571	255	587	176	280	36	20	217	12 /3
%2.5	3,696	499	1,273	178	845	114	166	621	12 /4
%2.5	3,784	0	1,647	289	922	162	38	726	12 /5
%10.1	15,186	1000	5,131	1,847	4,646	388	169	2,005	12 /6
%54.0	81,068	778	20,226	11,945	17,622	4,713	985	24,799	12 /7
%27.6	41,492	818	6,614	1,709	6,420	2,441	2,207	21,283	12 /8
%1.1	1,586	88	163	271	131	466	95	372	12 /9
%100	150,170	3,900	36,162	16,660	31,143	8,368	3,682	50,255	الجملة Tota l
	%100	%2.6	%24.1	%11.1	%20.7	%5.6	%2.4	%33.5	النسبة Ratio

توافد الحجاج من الداخل إلى مدينة مكة المكرمة حسب طريق القدوم لعام ٤٤٠ هـ Arrival of pilgrims coming from inside Saudi Arabia by way of arrival in 1440 H



عدد الحجاج من الداخل (سعوديون وغير سعوديين) Number of domestic pilgrims (Saudis and non-Saudis)

طريق القدوم - Arrival road

Domestic Pilgrims

Domestic pilgrims arrival by date of arrival As of the first Dhul Hijjah 1440 H 14000 42000 56000 70000 84000 98000 112000 28000 126000 140000

عدد الحجاج - Number of pilgrims

Domestic Pilgrims



12/9

12/8

12/7

12/6

12/5

12/4

12/3

12/2

12/1

0

تاريخ القدوم - Arrival date



توافد الحجاج من الداخل حسب تاريخ القدوم وإعتباراً من أول ذي الحجة لعام ٤٤٠ هـ

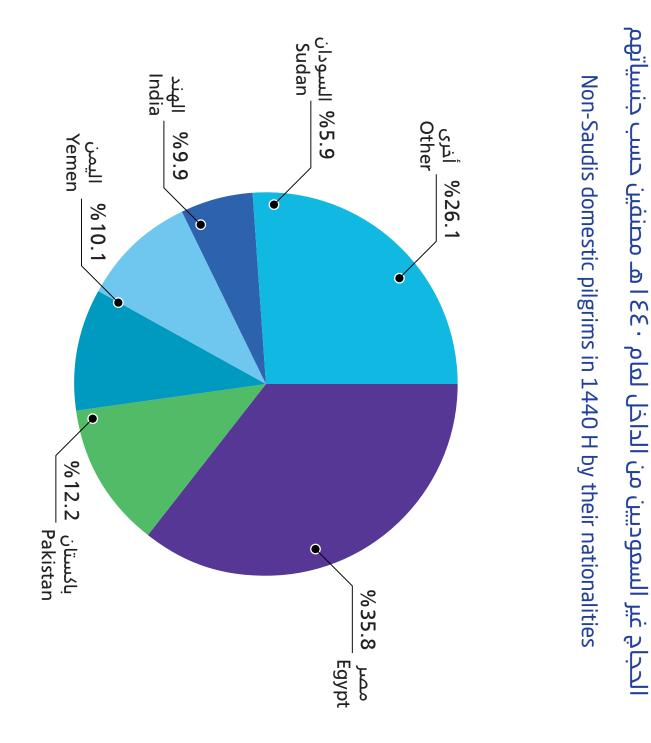
Domestic Pilgrims

الحجاج غير السعوديين من الداخل لعام ٤٤٠ هـ مصنفين حسب الجنس والجنسية

Non-Saudis domestic pilgrims in 1440 H by gender and nationality

	النسبة إلى	Number of p	ilgrims	عدد الحجاج	
Nationality	الإجـمالَي Ratio to total	جمــلة Total	ان ا ث Females	ذکــور Ma l es	الجنسية
Egypt	%35.8	35,355	12,456	22,899	مصر
Pakistan	%12.2	12,062	2,793	9,269	باكستان
Yemen	%10.1	10,018	3,392	6,626	اليمن
India	%9.9	9,765	2,286	7,479	الهند
Sudan	%5.9	5,784	1,782	4,002	السودان
Bangladesh	%4.4	4,324	480	3,844	بنجلاديش
Jordan	%3.9	3,849	1,418	2,431	الاردن
Syria	%2.4	2,409	863	1,546	سوريا
Indonesia	%1.8	1,790	845	945	اندونيسيا
Philippines	%1.3	1,299	446	853	الفلبين
Nigeria	%1.1	1,120	422	698	نيجيريا
Kuwait	%1.1	1,068	479	589	الكويت
Palestine	%0.7	710	315	395	فلسطين
Morocco	%0.7	682	325	357	المغرب
Malaysia	%0.6	604	314	290	ماليزيا
Tunisia	%0.5	513	197	316	تونس
USA	%0.5	492	216	276	امريكا
Algeria	%0.5	475	149	326	الجزائر
Lebanon	%0.4	420	158	262	لبنان
UAE	%0.4	391	142	249	الامارات
Other nationalities	%5.8	5,684	1,849	3,835	جنسيات اخرى
Total	%100	98,814	31,327	67,487	الجمــلة

Domestic Pilgrims



الحجاج غير السعوديين من الداخل لعام ٤٤٠ هـ حسب طريق القدوم مصنفين حسب جنسياتهم

Non-Saudis domestic pilgrims in 1440 H by way of arrival and classified according to their nationalities

Arrival road	الجملة	قطار الحرمين	الشرائع / مكة	الجنوب / مكة	المدينة / مكة	الطائف / مكة	، مکـــة Jeddah-	طريق القدوم	
Nationality	Total	Haramain Tra i n	Sharae'a- Makkah	South- Makkah	Madinah- Makkah	Taif- Makkah	القــديم Old	السـريع High way	الجنسية
Egypt	35,355	757	11,658	1,486	5,789	489	1,462	13,714	مصر
Pakistan	12,062	210	4,557	651	2,169	276	504	3,695	باكستان
Yemen	10,018	204	3,390	687	1,279	222	406	3,830	اليمن
India	9,765	106	3,449	387	2,322	95	320	3,086	الهند
Sudan	5,784	197	1,928	369	865	81	373	1,971	السودان
Bangladesh	4,324	16	2,266	324	762	32	112	812	بنجلاديش
Jordan	3,849	76	957	55	788	49	129	1,795	الاردن
Syria	2,409	72	716	63	322	143	179	914	سوريا
Indonesia	1,790	46	654	45	337	32	171	505	اندونيسيا
Philippines	1,299	18	672	22	111	3	11	462	الفليين
Nigeria	1,120	153	135	174	142	2	52	462	نيجيريا
Kuwait	1,068	15	121	16	284	76	6	550	الكويت
Palestine	710	41	162	38	106	14	17	332	فلسطين
Morocco	682	27	193	11	103	7	5	336	المغرب
Malaysia	604	2	41	0	100	151	0	310	ماليزيا
Tunisia	513	11	115	7	138	6	0	236	تونس
USA	492	40	15	2	68	6	0	361	امریکا
Algeria	475	45	75	6	80	10	44	215	الجزائر
Lebanon	420	28	52	1	49	0	148	142	لبنان
UAE	391	19	121	6	3	37	19	186	الامارات
Other nationalities	5,684	404	1,412	325	1,046	73	83	2,341	جنسيات اخرى
Total Number	98,814	2,487	32,689	4,675	16,863	1,804	4,041	36,255	العــدد الجملة ــــــــــــــــــــــــــــــــــــ
Ratio	%100	%2.5	%33.1	%4.7	%17.1	%1.8	%4.1	%36.7	َ النسـبة

الحجاج غير السعوديين من الداخل من ١٢/١/١٤٤١هـ - ١٢/٩/٤٤١هـ مصنفين حسب جنسياتهم

Non- Saudis domestic pilgrims from 1/12/1440 H - 9/12/1440 H by their nationalities

Date Nationality	الجمـلة Total	12/9	12/8	12/7	12/6	12/5	12/4	12/3	12/2	12/1	التاريخ جنسي
Egypt	35,355	221	11,511	20,470	1,932	445	248	203	192	133	مصر
Pakistan	12,062	19	3,150	6,285	1,451	331	275	169	264	118	باكستان
Yemen	10,018	25	2,727	5,109	884	267	285	259	272	190	اليمن
India	9,765	9	1,782	6,061	1,155	186	169	120	168	115	الهند
Sudan	5,784	118	1,850	2,883	430	241	89	74	84	15	السودان
Bangladesh	4,324	4	468	3,015	449	132	65	51	99	41	بنجلاديش
Jordan	3,849	11	1,335	1,959	295	104	54	16	35	40	الاردن
Syria	2,409	13	807	1,154	135	127	39	51	57	26	سوريا
Indonesia	1,790	3	398	1,041	175	50	26	38	21	38	اندونيسيا
Philippines	1,299	2	140	867	144	11	48	34	31	22	الفلبين
Nigeria	1,120	-4	395	239	145	40	104	48	140	13	نيجيريا
Kuwait	1,068	19	124	609	186	24	25	22	28	31	الكويت
Palestine	710	4	235	313	32	19	16	36	33	22	فلسطين
Morocco	682	0	171	320	131	11	27	9	5	8	المغرب
Malaysia	604	48	123	318	79	7	6	13	4	6	ماليزيا
Tunisia	513	-2	153	244	40	10	7	54	5	2	تونس
USA	492	0	136	242	33	6	22	21	28	4	امريكا
Algeria	475	0	144	201	42	9	38	16	21	4	الجزائر
Lebanon	420	0	238	137	17	8	16	1	2	1	لبنان
UAE	391	2	68	153	111	25	24	3	3	2	الامارات
Other nationalities	5,684	11	923	2,349	663	337	532	344	371	154	جنسيات اخرى
Total Humber Ratio	98,814 %100	503 %0.5	26,878 %27.2	53,969 %54.6	8,529 %8.6	2,390 %2.4	2,115 %2.2	1,582 %1.6	1,863 %1.9	985 %1.0	العــدد الجملة النسبة

مقارنة أعداد حجاج الداخل من غير السعوديين مصنفين حسب جنسياتهم بين عام ٤٤٠ هـ وعام ٤٣٩ هـ

Comparing numbers of non-Saudis domestic pilgrims by nationality in 1440 H - 1439 H

Number of pilgrims Nationality	Difference نسبته Ratio	الـفـرق مـقـداره Amount	1439	1440	عدد الحجاج الجنسية
Egypt	%20.2-	8,959-	44,314	35,355	مصر
Pakistan	%6.0-	776-	12,838	12,062	باكستان
Yemen	%7.4-	805-	10,823	10,018	اليمن
India	%20.7-	2,554-	12,319	9,765	الهند
Sudan	%26.6	1,215	4,569	5,784	السودان
Bangladesh	%1.4-	63-	4,387	4,324	بنجلاديش
Jordan	%13.5-	599-	4,448	3,849	الاردن
Syria	%15.9-	456-	2,865	2,409	سوريا
Indonesia	%8.0-	155-	1,945	1,790	اندونيسيا
Philippines	%46.1	410	889	1,299	الفلبين
Nigeria	%112.5	593	527	1,120	نيجيريا
Kuwait	%10.0	97	971	1,068	الكويت
Palestine	%3.5	24	686	710	فلسطين
Morocco	%9.5	59	623	682	المغرب
Malaysia	%30.2	140	464	604	ماليزيا
Tunisia	%21.0-	136-	649	513	تونس
USA	%137.7	285	207	492	امريكا
Algeria	%52.7	164	311	475	الجزائر
Lebanon	%41.9	124	296	420	لبنان
UAE	%10.5-	46-	437	391	الامارات
Other nationalities	%29.5	1,296	4,388	5,684	جنسيات اخرى
Total	%9.3-	10,142-	108,956	98,814	الجمــلة

مقارنة أعداد الحجاج غير السعوديين من الداخل بين عام ٤٤٠ هـ وعام ٣٩٤ اهـ إندونيسا الفلبين Philippines Indonesia A comparison between the numbers of non-Saudis domestic pilgrims ഫ1439 سوريا Syria in 1440 H and 1439 H by nationality الأردن Jordan 1440ھ مصنفين حسب جنسياتهم بنجلا دیش Bangladesh الجنسية - Nationality السودان Sudan الهند India اليمن Yemen باكستان Pakistan مصر Egypt 35000 45000 5000 25000 30000 40000 10000 15000 20000 50000 0

عدد الحجاج - Number of pilgrims

Domestic Pilgrims

Hajj Statistics

Vehicles



الهيئة العامة للإحصاء General Authority for Statistics

Vehicles

مقارنة أعداد السيارات الناقلة لحجاج الداخل إلى مدينة مكة المكرمة حسب نوع السيارة بين عام ٤٤٠ هـ وعام ٤٣٩ اهـ

Comparing numbers of arriving vehicles to Makkah al-Mukarramah carrying pilgrims by type of vehicle 1440 H - 1439 H

Type of		الفرا erence	ارات لعام Number of v	نـوع	
vehicle	النسبة Ratio	مقداره Amount	1439	1440	الســيارة
Small	%1.6	252	15,368	15,620	صغيرة
Minivans	%11.0	510	4,642	5,152	صالون
Pick-up	%12.1	185	1,534	1,719	نقل
Јеер	%2.9-	130-	4,420	4,290	جيب
Mini bus	%4.2	74	1,761	1,835	أتوبيس صغير
Bus	%1.4-	59-	4,362	4,303	أتوبيس كبير
Other	%70.8-	143-	202	59	أخرى
Total	%2.1	689	32,289	32,978	الجــملة

عدد السيارات الناقلة لحجاج الداخل إلى مدينة مكة المكرمة من ١/١٢/١٤٤١هـ - ٢/١٢/٩٤١هـ حسب نوع السيارة

Number of vehicles carrying domestic pilgrims to Makkah al-Mukarramah by type of vehicle from 1/12/1440 H - 9/12/1440 H

Date Type of vehicle	الجملة Total	12/9	12/8	12/7	12/6	12/5	12/4	12/3	12/2	12/1	التاريخ نوع السيارة
Small	15,620	336	4,313	7,652	1,603	567	367	273	319	190	صغيرة
Minivans	5,152	127	1,290	2,521	593	187	168	90	114	62	صالون
Pick-up	1,719	35	365	1,040	157	45	19	24	16	18	نقل
Јеер	4,290	143	1,214	2,260	358	129	60	34	59	33	جيب
Mini bus	1,835	29	375	675	238	158	126	79	99	56	أتوبيس صغير
Bus	4,303	27	1,195	2,346	388	122	101	56	49	19	أتوبيس كبير
Other	59	3	5	20	19	8	4	0	0	0	أخرى
Total	32,978	700	8,757	16,514	3,356	1,216	845	556	656	378	المجموع

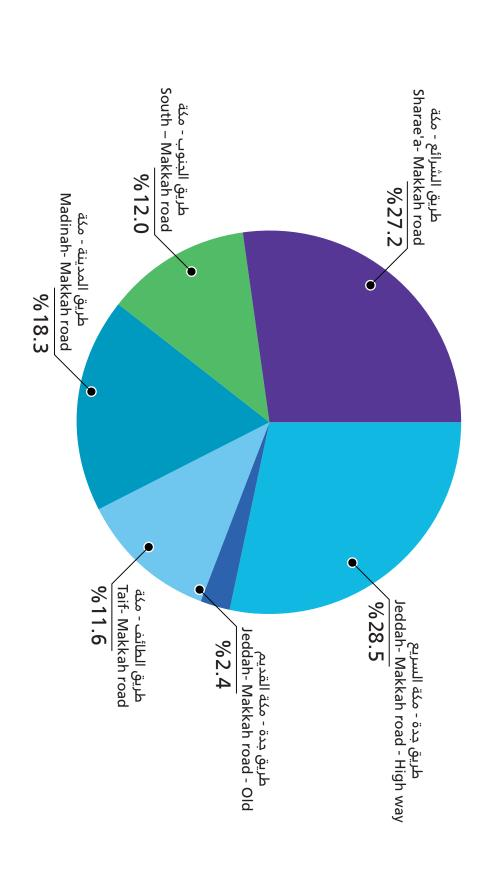
عدد السيارات الناقلة لحجاج الداخل إلى مدينة مكة المكرمة حسب نوع السيارة وطريق القدوم

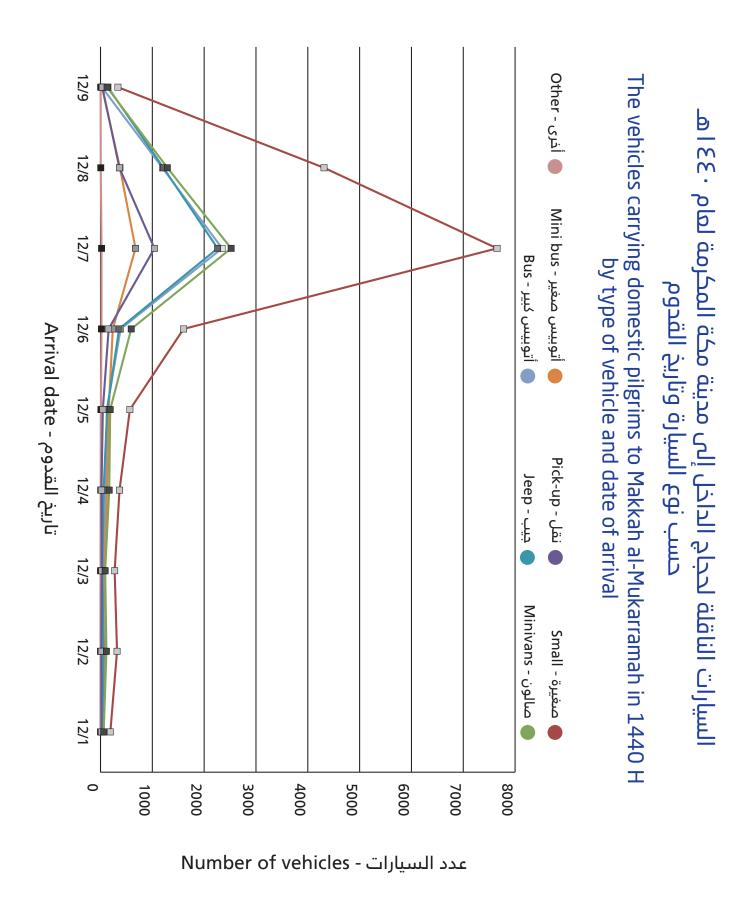
Number of vehicles carrying domestic pilgrims to Makkah al-Mukarramah by type of vehicle and way of arrival

	Arrival road	Total	الجملة	الشرائع	الجنوب	المدينة	الطائف	جدة /مكة Jeddah- Makkah		طريق ِ القدوم	
Type of ve	2	النسبة Ratio	العدد Number	Sharae'a	South	Madinah	Taif	القديم Old	السريع High way		نوع السيارة
Sr	mall	%47.4	15,620	4,145	1,816	2,987	1,712	321	4,639	غيرة	صف
Min	ivans	%15.6	5,152	1,437	623	889	954	142	1,107	لون	صا
Pic	k-up	%5.2	1,719	561	421	275	330	26	106	<i>ن</i> ل	نة
Je	еер	%13.0	4,290	1,310	724	762	775	94	625	بب	<u>ج</u> ي
Min	i bus	%5.6	1,835	247	91	261	25	74	1,137	ں صغیر	أتوبيس
E	Bus	%13.0	4,303	1,222	318	844	6	131	1,782	ں کبیر	أتوبيس
01	ther	%0.2	59	33	0	5	14	5	2	ហ	أذ
Total	Number	% 100	32,978	8,955	3,993	6,023	3,816	793	9,398	العدد	
	Ratio		%100	%27.2	%12.0	%18.3	%11.6	%2.4	%28.5	النسبة	لإجمالي



The Vehicles carrying domestic pilgrims to Makkah al-Mukarramah by way of arrival in 1440 H





Hajj Statistics

Foreign pilgrims

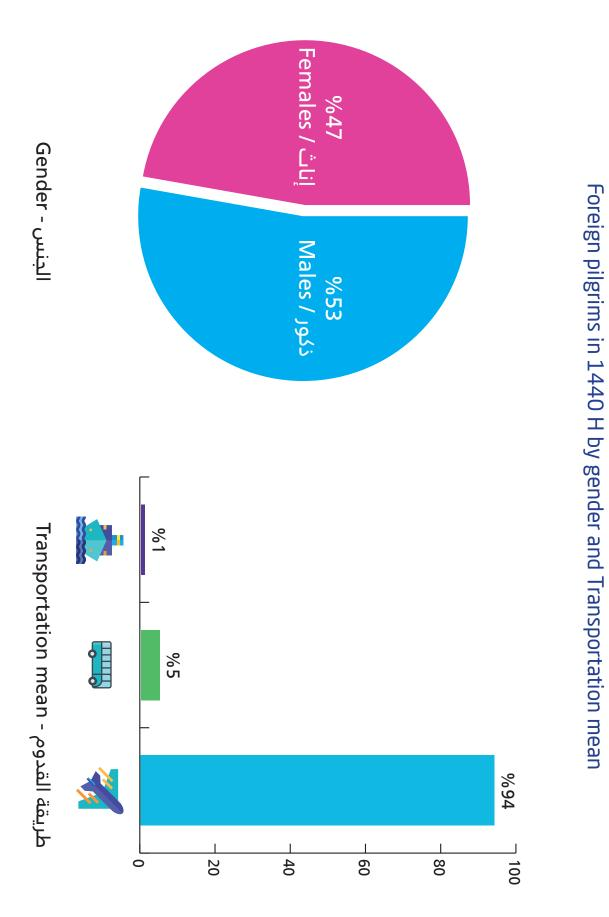
الهيئة العامة للإحصاء General Authority for Statistics الحجاج من الخارج لعام ٤٤٠ هـ موزعين حسب الجنس وطريقة القدوم

Foreign pilgrims in 1440 H by gender and Transportation mean

Transportation mean	النسبة Ratio	Number of pile	طريقة		
		الجملة Total	إناث Females	ذکور Males	القدوم
Air	%94	1,741,568	823,979	917,589	جوا
Land	%5	96,209	43,629	52,580	برا
Sea	%1	17,250	8,432	8,818	بحرا
Total	%100	1,855,027	876,040	978,987	الـجــملة

Reference: Passport General Department Statistics division

المصدر : المديرية العامة للجوازات - قسم الإحصاء



Foreign pilgrims

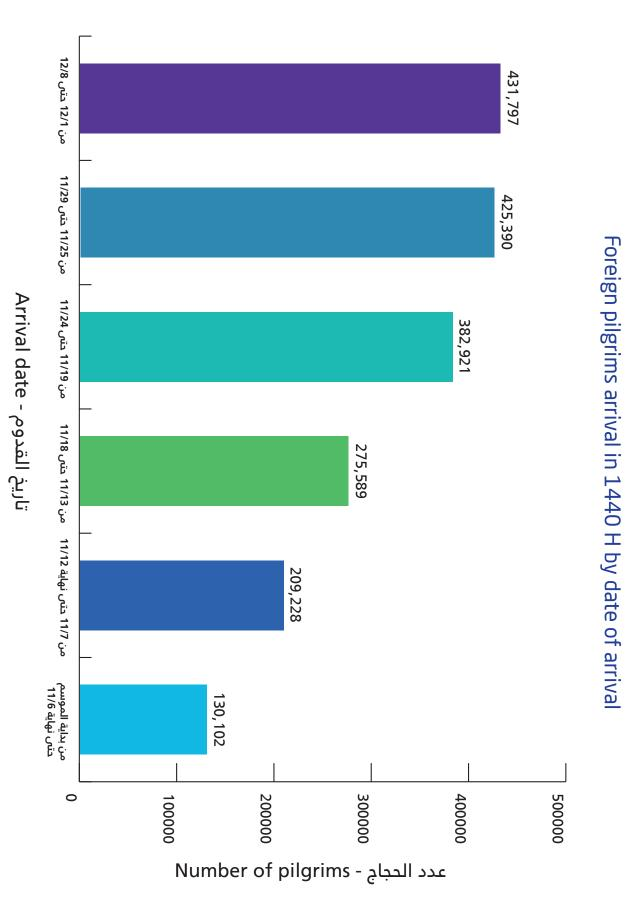
الحجاج من الخارج لعام ٤٤٠ هـ موزعين حسب الجنس وطريقة القدوم

الحجاج من الخارج لعام ٤٤٠ هـ موزعين حسب الجنس وتاريخ القدوم Foreign pilgrims in 1440 H by gender and date of arrival

	Number of pilgrims		÷	عدد الحجاد	
Date	النسبة إلى الاجمالي Ratio to total	الجملة Total	إناث Females	ذکور Males	التاريخ
From the beginning of season till 6/11	%7.0	130,102	60,588	69,514	من بداية الموسم حتى نهاية 11/6
07/11- 12/11	%11.3	209,228	100,280	108,948	من 11/7حتى نهاية 11/12
13/11- 18/11	%14.9	275,589	130,737	144,852	من 11/13حتى نهاية 11/18
19/11- 24/11	%20.6	382,921	183,124	199,797	من 11/19حتى نهاية 11/24
25/11- 29/11	%22.9	425,390	203,316	222,074	من 11/25حتى نهاية 11/29
01/12- 08/12	%23.3	431,797	197,995	233,802	من 12/1 حتى يوم 12/8
Total	%100	1,855,027	876,040	978,987	الجملة

Reference: Passport General department- statistics division

- المصدر :المديرية العامة للجوازات - قسم الإحصاء



Foreign pilgrims

توافد الحجاج من الخارج لعام ٤٤٠ هـ حسب تاريخ القدوم

الحجاج من الخارج لعام ٤٤٠ اهـ موزعين حسب الجنس وتاريخ وطريقة القدوم

Foreign pilgrims in 1440 H by gender, date and transportation mean

	Number of pilgrims				عدد الحجاج		
DATE	بحرا Sea		برا Land		جوا Air		التاريخ
	إناث Females	ذکور Males	إناث Females	ذکور Males	إناث Females	ذکور Males	
From the beginning of season till 6/11	0	0	0	12	60,588	69,502	من بداية الموسم حتى نهاية 11/6
07/11- 12/11	0	0	4	18	100,276	108,930	من 11/7 حتى نهاية 11/12
13/11- 18/11	3,220	3,430	5,060	6,457	122,457	134,965	من 11/13 حتى نهاية 11/18
19/11- 24/11	1,847	1,861	14,880	17,642	166,397	180,294	من 11/19 حتى نهاية 11/24
25/11- 29/11	3,241	3,251	18,170	20,735	181,905	198,088	من 11/25 حتى نهاية 11/29
01/12- 08/12	124	276	5,515	7,716	192,356	225,810	من 12/1 حتى يوم 12/8
Total	8,432	8,818	43,629	52,580	823,979	917,589	الجـملــة

Reference: Passport General department- statistics division

- المصدر :المديرية العامة لاجوازات - قسم الإحصاء

مقارنة أعداد حجاج الخارج بين عام ٤٤٠ هـ وعام ٤٣٩ هـ حسب طريقة القدوم

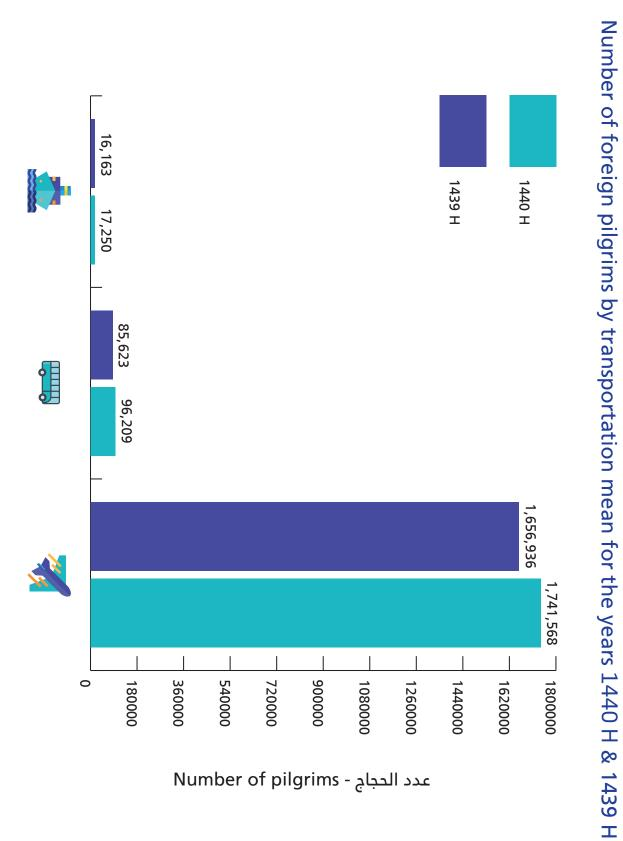
Comparing numbers of foreign pilgrims by transportation mean 1440 H - 1439 H

Transportation mean		الـف erence	عدد الحجاج في عام Number of pilgrims in		طريقة القـدوم
	النسبة Ratio	مقدارہ Amount	1439	1440	
Air	%5	84,632	1,656,936	1,741,568	جوا
Land	%12	10,586	85,623	96,209	برا
Sea	%7	1,087	16,163	17,250	بحرا
Total	%6	96,305	1,758,722	1,855,027	الجــملـة

Reference: Passport General department- statistics division

- المصدر: المديرية العامة للجوازات- قسم الإحصاء

أعداد حجاج الخارج حسب طريقة القدوم خلال عام ٤٤٠ هـ وعام ٩٣٩ هـ



Foreign pilgrims

مقارنة أعداد حجاج الخارج بين عام ٤٤٠ هـ وعام ٤٣٩ هـ حسب مجموعات الدول

Comparing The Number of International Pilgrims between 1439 H & 1440 H by Country Group

Countries Groups	الـفــرق Difference		عدد الحجاج في عام Number of pilgrims in		مجموعات الدول
	النسبة Ratio	مقدارہ Amount	1439	1440	
GCC countries	-%6.6	-2,256	34,140	31,884	دول مجلس التعاون
Arab Countries Excluding GCC Countries	%4.9	19,340	395,410	414,750	الدول العربية عدا دول مجلس التعاون
Asian Countries Excluding Arab Countries	%7.3	77,137	1,049,496	1,126,633	الدول الآسيوية عدا الدول العربية
African Countries Excluding Arab Countries	%13.1	21,731	166,083	187,814	الدول الإفريقية عدا الدول المربية
European countries	-%24.3	-21,547	88,601	67,054	الدول الأوروبية
North and South America countries and Australia	%7.6	1,900	24,992	26,892	دول أمريكا الشمالية والجنوبية وأستراليا
Total	%5.5	96,305	1,758,722	1,855,027	الجــملـة

Reference: Passport General department- statistics division

- المصدر: المديرية العامة للجوازات- قسم الإحصاء

Hajj Statistics

Services

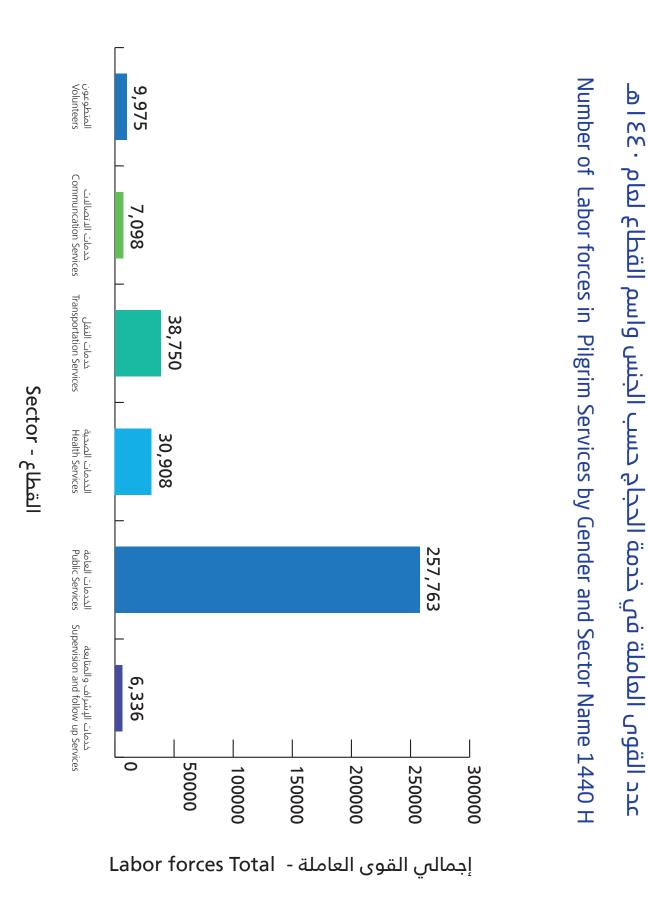


الهيئة العامة للإحصاء General Authority for Statistics

عدد القوى العاملة في خدمة الحجاج حسب الجنس واسم القطاع لعام ٤٤٠ هـ

Number of Labor forces in Pilgrim Services by Gender and Sector Name 1440 H

Sector	ع ا هـ Number c	اسم القطاع		
	جملة Total	اناث Females	ذکور Males	الستاع
Supervision and follow up Services	6,336	156	6,180	خدمات الإشراف والمتأبعة
Public Services*	257,763	3,858	253,905	الخدمات العامة*
Health Services	30,908	8,685	22,223	الخدمات الصحية
Transportation Services	38,750	348	38,402	خدمات النقل
Communcation Services	7,098	122	6,976	خدمات الإتصالات
Volunteers	9,975	1,411	8,564	المتطوعون
Total	350,830	14,580	336,250	اجمالي القوى العاملة



Labor forces in Pilgrim Services

