


## **Real Estate Price Index**





#### Introduction:

الهيئة العامة للإحصاء General Authority for Statistics Real estate industry plays a substantial role in promoting sustainable development in KSA; it is a strategic production factor for all vital sectors. It is also a vital incentive for income-based, job-creating investment, in addition to being a basis for launching investment projects in miscellaneous economic and social fields.

Hence, thorough attention is paid to movements of prices of the constituent units of real estate sector, as well as to the values of real estate transactions carried out throughout the KSA regions. Besides, changes that take place every now and then in this industry are followed up through the Real Estate Price Index Program, established on the basis of the relevant data provided by the Ministry of Justice (MOJ) in a spirit of integration and cooperation among the various governmental bodies to contribute to the sustainable development in KSA.

The Real Estate Price Index defines distinctive real estate statistical indicators that measure the performance of the real estate market in KSA, and bridge the gap of real estate data. Furthermore, it is reckoned an essential tool that helps relevant authorities take sound economic decisions in this regard. The Real Estate Price Index data are especially helpful in the economic and statistical analysis of real estate price movements, and making predictions about real estate trends in the future.

GASTAT is pleased to provide this bulletin to researchers, planners, research centers and entities interested in economic affairs, hoping that the regular and periodic data meet their needs and aspirations. Allah is the Arbiter of Success.

General Authority for Statistics (GASTAT) T. +966114014138 P.O. Box: 3735, Riyadh 11481 E-mail: Info@stats.gov.sa

#### Real Estate Price Index Methodology

#### **Description:**

GASTAT provides the Real Estate Price Index data through the MOJ to construct the real estate price index and to track changes taking place in the real estate prices. Given the paramount significance of such data, an integrated system was developed to fulfill all requirements necessary for collecting and auditing data, along with calculating the index.

#### **Objectives:**

- Developing sophisticated real estate statistical indicators that measure the performance of the real estate market in KSA.
- Bridging the gap in real estate data.
- Satisfying international, regional and domestic requirements in this regard.

#### Definition:

Real Estate Price Index is "a statistical tool for measuring the relative change in real estate prices between two points in time."

#### Data Source:

The data required for calculating the real estate index are provided by the MOJ as the only official reference and source of the data related to the real estate sector in KSA.

#### Data Nature:

- The MOJ provides GASTAT with the detailed data of the cities which represent all administrative regions as per a number of variables achieving purposes of the calculation of agricultural, commercial and residential real estate index numbers.
- Having obtained primary data of the real estate transactions for the years 2012-2015, GASTAT studied those data through its team of specialists to evaluate them, and verify their adequacy for constructing the real estate index. Accordingly, the following items are determined:
  - The appropriate base year.



- Bulletins
  - The level of coverage/ representation.
  - Classification.
  - Calculation of weights (relative importance).

#### Coverage:

The real estate index covers all administrative regions of KSA.

#### Base Year:


The base year is determined to be 2014.

#### **Classification:**

الهيئة العامة للإحصاء General Authority for Statistics

The MOJ data are classified into three main sectors:

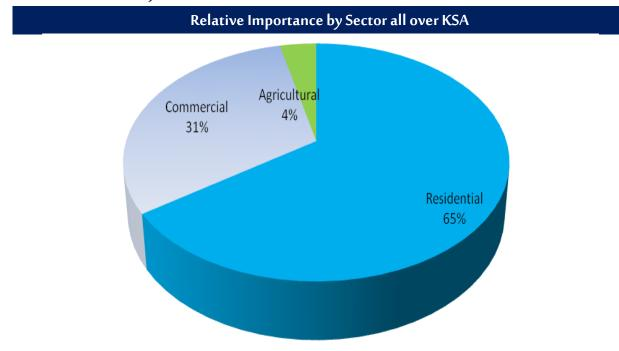
- a) Residential Sector: It includes residential plots, residential buildings, villas, apartments and houses.
- b) Commercial Sector: It covers commercial plots, commercial buildings, galleries/shops, and malls.
- c) Agricultural Sector: It is made up of the agrarian lands.





#### Weights (Relative Importance):

Weights are calculated based on the value of real estate transactions of each sector comprising the index in the course of the base year.



## **Reviewing and Verifying Data:**

Data are reviewed and verified through the following methodology:

- Making sure that data and prices are logical and inclusive.
- Setting automatic verification rules to be followed during data-entry, auditing, processing and publishing.
- Applying procedures that address the problem of disappearance of prices of some real estate types.

## Calculation of Real Estate Price Index:

Laspeyres equation is used to calculate the real estate index:

$\mathbf{r}$ (P.) <sup>wt</sup>	wt	Relative importance	i	District
$R_{ik} = \left[ \left( \frac{r_1}{p} \right) \right]$	<i>P</i> <sub>1</sub>	Current price	k	Real estate type
<b>I I</b> \P <sub>0</sub> /	P <sub>0</sub>	Base year price		price

#### How to make use of Real Estate Price Index results?

Real Estate Price Index data are used in many fields, including:

- Monitoring price movements of real estate assets;
- Assisting the relevant authorities in taking sound economic decisions;
- Measuring changes in real estate prices from time to time; and
- Using the Real Estate Price Index data to make the economic and statistical analysis of real estate price movements, and come up with predictions about real estate trends in the future.
- It is used as a main economic indicator to predict the economic growth.

#### **Publishing:**

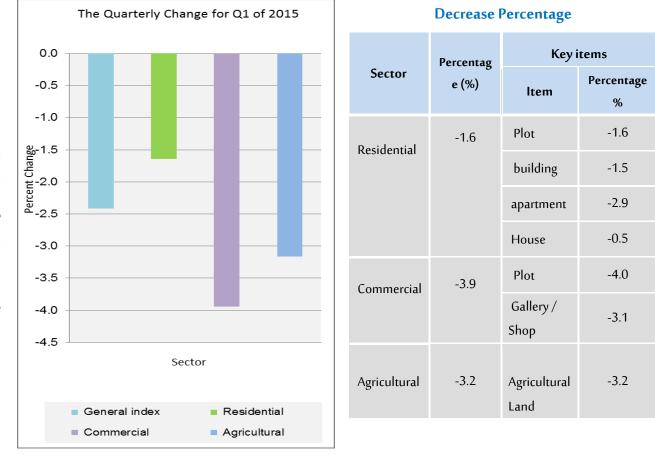
Real Estate Price Index data are published as follows:

- Results of the Real Estate Price Index are published as per specific dates declared at the GASTAT website.
- The GASTAT website www.stats.gov.sa is regarded as the accredited official publishing platform.
- Results of the Real Estate Price Index are published by contacting media, and through social networks.
- The reports are submitted to the relevant authorities.

#### Main Features of Real Estate Price Index Movements in Q1 2015

#### First: Quarterly Change:

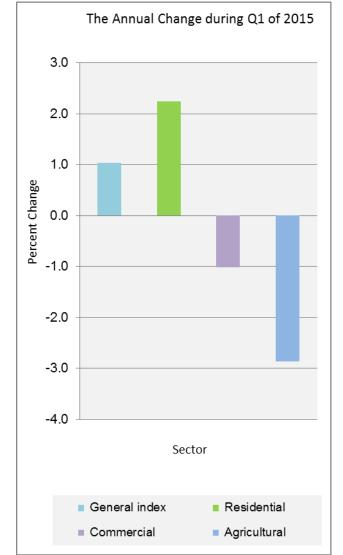
Real Estate Price Index for Q1 2015, compared to Q4 2014, declined by 2.4% due to changes that took place in the constituting sectors of the index as follows:





## Second: Annual change

Real Estate Price Index for Q1 2015, compared to Q1 2014, increase by 1.0% due to changes that took place in the constituting sectors of the index as follows:



#### **Increase Percentage** Key items Percentage Sector Percentage (%) ltem % 2.4 Plot 2.2 Residential 4.7 building villa 0.2

#### Decrease Percentage

	Percentage	Key items		
Sector	(%)	ltem	Percentage %	
Commercial	-1.0	Plot	-1.0	
Agricultural	-2.9	Agricultural Land	-2.9	





# Tables



	جدول (۱)
te Indices	الأرقام القياسية لأسعار العقارات
e	الربع سنوية ونسب التغير

2014=100

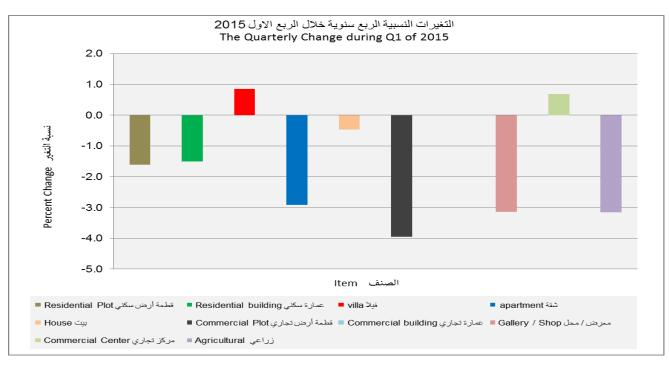
Bulletins

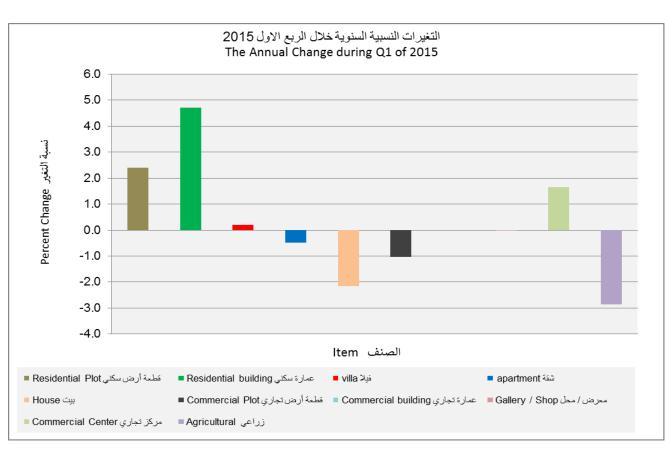
Table (1)

Quarterly Real Estat and percent change

	الهيئة الع / for Statistics
G	d al
R	للإحد Au Au
Р	Gene
_	

	الأرقام القياسية			ير من الربع ۲۰۱۰ إلى		
General index ,	I	ndex Numbe	ers	Percent to Qtr.1	: Change I 2015	الرقم القيامي العام والقطاعات
Sectors & items -	الربع الاول Qtr.1 2015	الربع الرابع Qtr.4 2014	الربع الاول Qtr.1 2014	الربع الرابع Qtr.4 2014	الربع الاول Qtr.1 2014	والاصناف
General index	99.2	101.6	98.2	-2.4	1.0	الرقم القياسي العام
Residential	100.1	101.8	97.9	-1.6	2.2	سکني
Plot	100.2	101.9	97.9	-1.6	2.4	قطعة أرض
Building	102.2	103.7	97.6	-1.5	4.7	عمارة
Villa	101.4	100.6	101.2	0.9	0.2	فيلا
Apartment	98.3	101.2	98.7	-2.9	-0.5	شقة
House	98.6	99.1	100.8	-0.5	-2.2	بيت
Commercial	97.5	101.5	98.5	-3.9	-1.0	تجاري
Plot	97.5	101.5	98.5	-4.0	-1.0	قطعة أرض
Building	100.0	100.0	100.0	0.0	0.0	عمارة
Gallery / Shop	98.7	101.9	98.7	-3.1	0.0	معرض / محل
Commercial Center	102.5	101.8	100.8	0.7	1.7	مركز تجاري
Agricultural	96.3	99.4	99.1	-3.2	-2.9	زراعي
Agricultural Land	96.3	99.4	99.1	-3.2	-2.9	ارض زراعية





## eal Estate Price Index

Table (2)					جدول (۲)
Series of Real Estate Indices					سلسلة الأرقام القياسية لأسع
العقارات بالمملكة Quarterly in The Kingdom					
Qtr. 1 - 2015		2014=100	)		الربع الأول - 2015
السنة	الربع الأول	الربع الثاني	الربع الثالث	الربع الرابع	المتوسط السنوي
Year	Qtr.1	Qtr.2	Qtr.3	Qtr.4	Annual average
General index					الرقم القياسي العام
2014	98.2	99.3	101.0	101.6	100.0
2015	99.2				
Residential					سكني
2014	97.9	98.9	101.3	101.8	100.0
2015	100.1				
Plot					قطعة أرض
2014	97.9	98.9	101.4	101.9	100.0
2015	100.2				
Building					عمارة
2014	97.6	99.0	99.7	103.7	100.0
2015	102.2				
villa					فيلا
2014	101.2	100.0	98.2	100.6	100.0
2015	101.4				
apartment					شقة
2014	98.7	99.5	100.6	101.2	100.0
2015	98.3				
House					بيت
2014	100.8	100.1	100.0	99.1	100.0
2015	98.6				
Commercial					تجاري
2014	98.5	99.9	100.2	101.5	100.0
2015	97.5				
Plot					قطعة أرض



#### eal Estate Price Index

#### **Series of Real Estate Indices** Quarterly in The Kingdom الربع الأول - 2015 Qtr. 1 - 2015 2014=100 الربع الربع الربع الربع السنة المتوسط السنوى الأول الثالث الثانى الرابع Qtr.1 Qtr.3 Qtr.4 Annual average Year Qtr.2 100.2 101.5 2014 98.5 99.9 2015 97.5 Building 2014 100.0 100.0 100.0 100.0 2015 100.0 Gallery / Shop معرض / محل 2014 98.7 98.3 101.1 101.9

#### 2015 98.7 **Commercial Center** 2014 100.0 97.5 100.8 101.8 2015 102.5 Agricultural 2014 99.1 100.4 101.1 99.4 2015 96.3 Agricultural Land 2014 99.1 100.4 101.1 99.4

2015 96.3 الرقم القياسي العام الربع سنوي للاعوام 2014 & 2015 The Quartarly General Index Number for 2014&2015 102.0 101.0 الرقم القياسي Index Number 100.0 99.0 98.0 97.0 96.0 Qtr.1 Qtr.2 Qtr.3 Qtr.4 2014 2015

🔳 Bulletins

?

سلسلة الأرقام القياسية لأسعار العقارات بالمملكة

۱..,.

عمارة

100.0

۱..,.

100.0

زراعي

1..,.

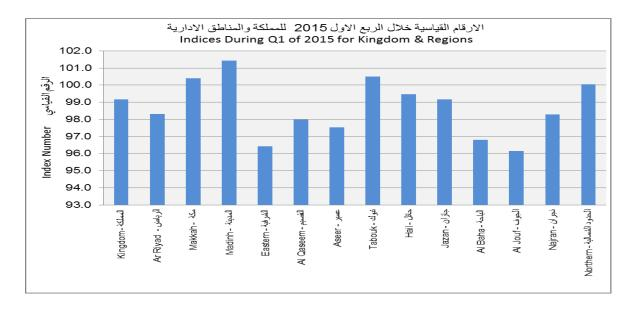
100.0

ارض زراعية

مركز تجاري

# Table (3) جدول (٣) Indices for Real Estate الأرقام القياسية لأسعار العقارات Regions على مستوى المناطق ۲.۱۰ Qtr.1 2014=100

	الرقم القياسي للربع الأول ٢٠١٥				
Regions & Kingdoom	القطاع	القطاع	القطاع	الرقم	المملكة والمناطق الادارية
	الزراعي	التجاري	السكني	العام	
Kingdom	96.3	97.5	100.1	99.2	المملكة
Ar Riyad	120.5	95.1	100.6	98.3	الرياض
Makkah	103.3	99.3	100.8	100.4	مكة المكرمة
Madinh	93.9	104.4	103.7	101.4	المدينة المنورة
Eastern	100.9	97.2	95.9	96.4	الشرقية
Al Qaseem	90.2	100.1	98.1	98.0	القصيم
Aseer	93.1	99.4	97.7	97.5	عسيو
Tabouk	103.7	100.3	100.3	100.5	تبوك
Hail	99.8	105.3	98.3	99.5	حائل
Jazan	98.9	88.5	103.4	99.2	جازان
Al Baha	100.0	98.2	96.5	96.8	الباحة
Al Jouf	100.6	96.3	95.2	96.2	الجوف
Najran	101.0	97.4	97.6	98.3	نجران
Northern		100.3	100.0	100.0	الحدود الشمالية



# Bulletins



Table (4)		جدول (٤)
The Relative Importance of The		الأهمية النسبية لقطاعات وأصناف الرقم
Sectors & items of Real Estate Prices		القياسي لأسعار العقارات
	2014=100	

General index , Sectors & items	الأهمية النسبية	الرقم القياسي العام والقطاعات والأصناف
General index	100.0	الرقم القياسي العام
Residential	65.4	سکني
Plot	62.2	قطعة أرض
Building	0.03	عمارة
villa	0.4	فيلا
apartment	2.6	شقة
House	0.2	بيت
Commercial	31.0	تجاري
Plot	30.9	قطعة أرض
Building	0.003	عمارة
Gallery / Shop	0.1	معرض / محل
Commercial Center	0.1	معرض / محل مرکز تجاري
Agrarian	3.6	زراعي
Agrarian Land	3.6	ارض زراعية

